

Daily Derivatives & Market Report

CONTENTS

Page No.	Particulars
2	Market Summary
3	Nifty Futures – Derivatives Snap
4	Bank Nifty Futures – Derivatives Snap
5	Activity in Nifty Options
6	What do Nifty Technical suggest
7	Derivative Analysis
8	Disclaimer

Index Trend Analysis

Pivot(Daily)	Close	S2	S 1	Pivot	R1	R2	Daily	Weekly	Monthly
Nifty	11301	11189	11245	11283	11339	11376	Buy	Buy	Neutral
Sensex	37536	37095	37315	37451	37671	37807	Buy	Buy	Neutral
Nifty Futures	11325	11210	11268	11310	11368	11410	Buy	Buy	Neutral
Bank Nifty	28444	28012	28228	28358	28574	28704	Buy	Buy	Neutral
CNX IT	15385	15263	15324	15411	15471	15558	Neutral	Neutral	Buy
CNX Midcap	17832	17689	17761	17857	17928	18024	Buy	Neutral	Neutral
CNX Small Cap	6585	6516	6551	6583	6617	6649	Buy	Neutral	Sell



Market Summary

Domestic Indices	Close	Points	% Chg
SENSEX	37535.7	481.6	1.3
NIFTY	11301.2	133.2	1.2
MIDCAP	15192.8	98.2	0.7
SMLCAP	14920.5	157.8	1.1
BSEFMC	11809.9	90.1	0.8
AUTO	19816.0	50.7	0.3
POWER	1965.0	8.6	0.4
REALTY	1897.1	48.1	2.6
BSE IT	14989.9	-32.8	-0.2
BANKEX	31903.0	532.0	1.7
OILGAS	14798.3	80.9	0.6
METAL	11355.8	55.2	0.5

Currency Futures	Close	Pre. Pts	% Chg
27-Mar-19 EUR-INR	78.71	78.86	-0.18
27-Mar-19 USD-INR	69.82	70.01	-0.26
27-Mar-19 GBP-INR	90.97	91.11	-0.16
27-Mar-19 JPY-INR	62.92	63.06	-0.23

Advance/ Decline	Adv	Dec	Un Ch.
NSE	1188	641	94
BSE	1653	1067	142

FII/DII Capital Mkt*	Buy	Sell	Net
FII	8613	6136	2477
DII	4184	5175	(990)

*NOTE: - FII AND DII data figure is provisional

Market Commentary

Bulls were on a run during Tuesday's trading session, with the both Indian equity indices, the Sensex and the Nifty, closing the day higher by smart gains of 482 and 133, respectively. Key indices made a fabulous start, aided by a private report stating that hiring activities registered 16 per cent growth this February mainly led by the IT and software industry that clocked a 38 per cent growth. The Naukri JobSpeak Index for February 2019 stood at 2,415 from 2,087 in February 2018. Adding optimism among the market participants, the Cotton Textiles Export Promotion Council (TEXPROCIL) Chairman K.V. Srinivasan said that rebate of state and central taxes will improve the competitiveness of made ups products in the export markets. Buying also crept in with a report that key policymakers from India and African nations will brainstorm on strategies for scaling up bilateral trade volume to \$150 billion in the next few years at the India-Africa Project Partnerships Conclave.

On the global front, European markets were trading mostly in green, even though the Bank of France revised its growth estimate for the first three months of the year to 0.3 percent from 0.4 percent predicted earlier. The survey data from the bank showed that manufacturing business confidence improved to 101 in February from 99 in January. The confidence indicator for the services sector was unchanged at 101 and that for construction was steady at 105. Asian markets ended mostly in green, amid improved risk appetite after the US retail sales report for January showed a rebound and the EU said it is now up to MPs to decide the next steps for Brexit.

Market Turnover & FII Derivative Data

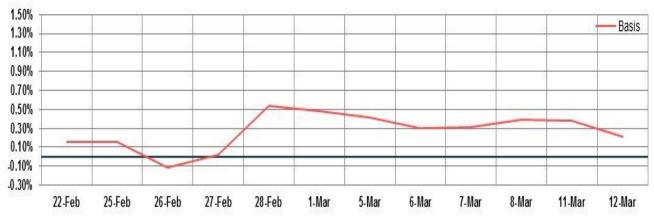
Market TO	Current	Previous	Net%
BSE CASH	3889	2681	45
NSE CASH	41201	34749	19
NSE FO	1017693	679946	50

FII Derivatives	Buy	Sell	Net
Ind. Futures	5431	3456	1975
Ind. Options	158111	158710	(598)
Stk. Futures	12812	12592	221
Stk. Options	7958	8033	(75)



Nifty Futures

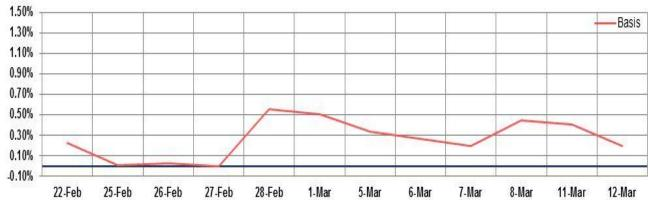






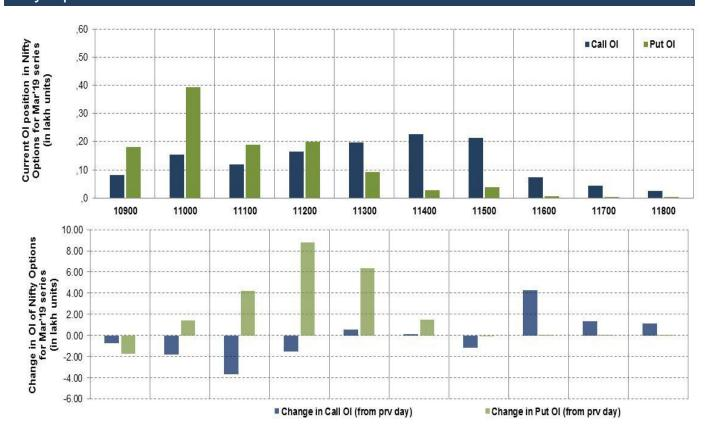
Bank Nifty Futures







Nifty Options



Note – Change in OI of Nifty Options refers to change from previous trading day Source-NSE, SIHL Derivatives Research (Institutional Equities)

- → Among Nifty calls 11,400 SP from the Mar month expiry was the most active call with an addition of 0.01 million in open interest.
- → Among Nifty puts, 11,000 SP from the Mar month expiry was the most active put with an addition of 0.14 million open interests.
- → The maximum OI outstanding for Calls was at 11,400 SP (2.26mn) and that for Puts was at 11,000 SP (3.93mn)



6

Nifty Technical & Indices Levels



Nifty Cash prices have settled at 11301.2 up down by 1.19 percent from the previous close. On the upper side it has resistance of 11350 and 11400 levels, while lower side it has support of 11250 and 11200 levels. Intraday traders should be cautious and take position accordingly.

Wednesday, March 13, 2019



Fresh Longs ↑ Open Interest ↑ Pr					
Script	Prev. OI	Cur. OI	% Chg. OI	LTP	Price % Chg
ARVIND	6,038,000	8,480,000	40.44	93.40	6.26
ESCORTS	3,126,200	4,063,400	29.98	796.85	6.96
NTPC	39,572,000	49,664,000	25.50	151.25	0.77
HDFCBANK	11,916,000	14,133,250	18.61	2179.00	1.84
Short-Covering ↓ Open Interest	Price				
Script	Prev. OI	Cur. OI	% Chg. OI	LTP	Price % Chg
STAR	4,189,900	4,131,600	-1.39	447.75	0.41
NMDC	14,814,000	14,604,000	-1.42	108.55	0.84
IDEA	191,460,000	188,712,000	-1.44	34.05	3.18
MGL	766,800	723,600	-5.63	908.00	1.34
Fresh Shorts ↑ Open Interest ↓ P	rice				
Script	Prev. OI	Cur. OI	% Chg. OI	LTP	Price % Chg
MINDTREE	3,014,400	3,544,800	17.60	926.70	-0.62
APOLLOHOSP	1,260,500	1,480,500	17.45	1170.00	-3.19
ONGC	29,928,750	35,032,500	17.05	151.00	-0.89
MRF	35,740	41,260	15.44	57420.00	-1.13
Long Unwinding → Open Interest	↓ Price				
Script	Prev. OI	Cur. OI	% Chg. OI	LTP	Price % Chg
RECLTD	24,438,000	23,856,000	-2.38	133.75	-0.89
REPCOHOME	738,100	720,500	-2.38	455.40	-0.64
IRB	6,777,600	6,601,600	-2.60	151.30	-2.54
RELINFRA	12,828,400	12,331,800	-3.87	130.75	-1.77



Disclaimer:

The Information provided by SMS or in newsletter or in any document has been prepared by Shah Investor's Home Ltd (SIHL). The Information provided by SMS or in newsletter does not constitute an offer or solicitation for the purchase or sale of any financial instrument or as an official confirmation of any transaction. The information contained herein is from publicly available data or other sources believed to be reliable, but we do not represent that it is accurate or complete and it should not be relied on as such. SIHL or any of its affiliates/ group companies shall not be in any way responsible for any loss or damage that may arise to any person from any inadvertent error in the information contained in this report or SMS. This Information provided by SMS, reports or in newsletter is provided for assistance only and is not intended to be and must not alone be taken as the basis for an investment decision. The user assumes the entire risk of any use made of this information. Each recipient of this Information provided by SMS, report or in newsletter should make such investigation as it deems necessary to arrive at an independent evaluation of an investment in the securities of companies referred to in this information provided by SMS, report or in newsletter (including the merits and risks involved), and should consult his own advisors to determine the merits and risks of such investment. The investment discussed or views expressed may not be suitable for all investors. This information is strictly confidential and is being furnished to you solely for your information.

The information should not be reproduced or redistributed or passed on directly or indirectly in any form to any other person or published, copied, in whole or in part, for any purpose. The information provided by report or SMS is not directed or intended for distribution to, or use by, any person or entity who is a citizen or resident of or located in any locality, state, country or other jurisdiction, where such distribution, publication, availability or use would be contrary to law, regulation or which would subject SIHL and affiliates/ group companies to any registration or licensing requirements within such jurisdiction. The distribution of this Information provided by SMS or in newsletter in certain jurisdictions may be restricted by law, and persons in whose possession this Information provided by SMS or in newsletter comes, should inform themselves about and observe, any such restrictions. The information given or Information provided by SMS, report or in newsletter is as of the date of the issue date of report or the date on which SMS provided and there can be no assurance that future results or events will be consistent with this information. This information is subject to change without any prior notice. SIHL reserves the right to make modifications and alterations to this statement as may be required from time to time. However, SIHL is under no obligation to update or keep the information current.

Nevertheless, SIHL is committed to providing independent and transparent recommendation to its client and would be happy to provide any information in response to specific client queries. Neither SIHL nor any of its affiliates, group companies, directors, employees, agents or representatives shall be liable for any damages whether direct, indirect, special or consequential including lost revenue or lost profits that may arise from or in connection with the use of the information. Past performance is not necessarily a guide to future performance. The disclosures of interest statements incorporated in the Information provided by SMS, report or in newsletter are provided solely to enhance the transparency and should not be treated as endorsement of the views expressed in the report. The analyst for this report certifies that all of the views expressed in this report accurately reflect his or her personal views about the subject company or companies and its or their securities, and no part of his or her compensation was, is or will be, directly or indirectly related to specific recommendations or views expressed in this report.

About Us:

Shah Investor's Home Ltd (SIHL) is an ISO 9001:2008 Certified financial Services Company established in 1994 at Ahmadabad, Gujarat. Customer satisfaction is guaranteed through our diversified product portfolio, professional management and customer first attitude. SIHL was the first broking house in Gujarat with membership in National Securities Depository Ltd (NSDL) and was the first broking name providing services in NSE F&O in Ahmedabad. Today, SIHL ranks among the top most players in Gujarat in retail stock broking area with 45 branches, 350 franchisee across India and providing service to more than 1.25.000 clients.